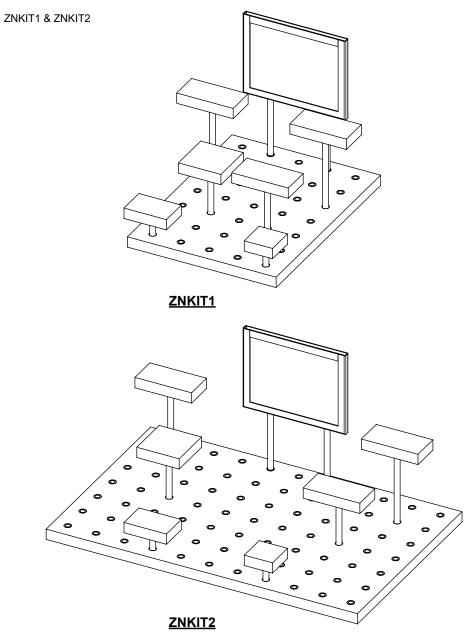
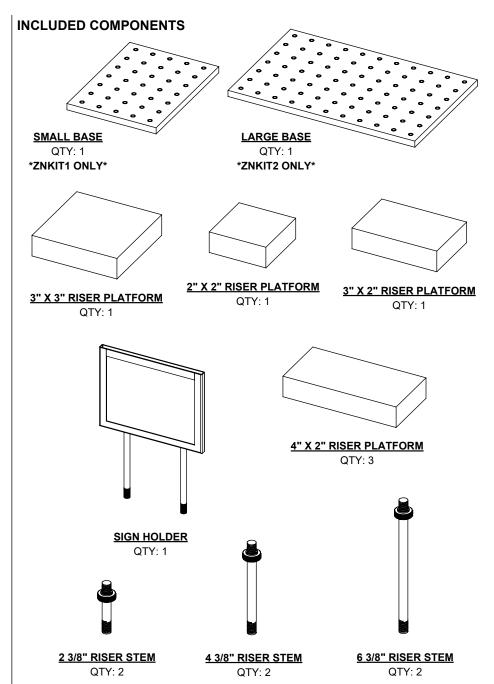
LEVELS BY ZEN GENIUS



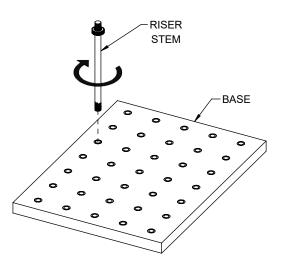


ZNKIT1 & ZNKIT2 SHEET 1 OF 3

FOR INSTALLING RISERS:

1

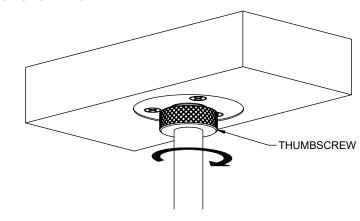
SCREW RISER STEM INTO DESIRED LOCATION ON THE BASE.



3

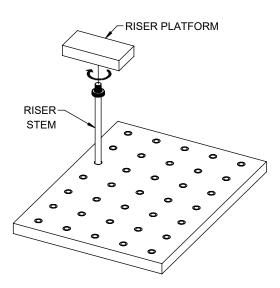
HOLD THE RISER PLATFORM IN DESIRED POSITION, AND SCREW THUMBSCREW UP TO LOCK THE PLATFORM IN PLACE.

NOTE: DO NOT OVERTIGHTEN



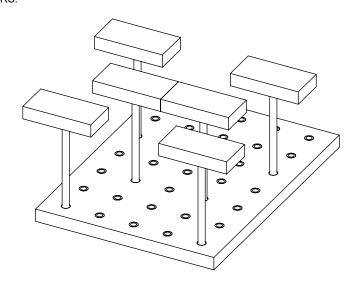
2

SCREW RISER PLATFORM ONTO RISER STEM.



4

REPEAT STEPS 1 THROUGH 3 FOR THE REMAINING RISERS.



FOR INSTALLING SIGNHOLDER:

